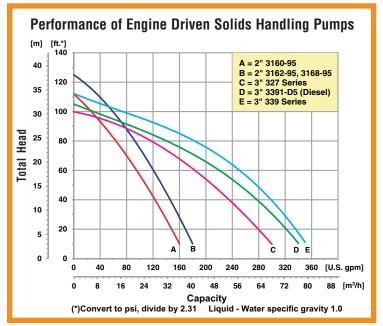
Gasoline & Diesel Driven Solids Handling Pumps

- Heavy Duty Cast Iron
 Construction
- Buna-N or Viton[®] Mechanical Seal Options
- 2" to 3" NPT Port Sizes
- Self-Priming up to 20 Ft.
- Semi-Open, Clog Resistant Impeller
- Engine Options: Honda, Briggs & Stratton Gasoline or Yanmar Diesel
- Electric Start Options Available
- Heavy Duty Steel Roll Frame
 Included
- Optional Wheel Kit Available
- Built-in Check Valve



Model 3168-95 2" Cast Iron Solids Handling Pumps

Model 327A-V5 3" Cast Iron Solids Handling Pump

The AMT line of Engine Driven Solids Handling pumps offers an upgraded debris handling capability in wear resistant cast iron construction. Applications include: high volume liquid transfer, irrigation, commercial draining and construction. All models feature durable all cast iron construction and clog-resistant impeller to ensure a long life for the complete pump. Dual volute design reduces radial load on engines.



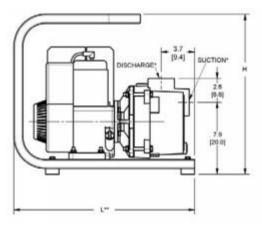
To order, visit http://www.pumpstoreusa.com/store/trashpumps/ or call 515-223-4144

Engine Driven Solids Handling Pumps

Model	Curve	Port	Driver	Seals	Run Time (Hours)	Tank Size (Gal/Ltr.)	Ship Wt. (Lbs.)
3160-95	A	2" NPT	Briggs & Stratton	Buna-N	1.2	0.52/2.0	75
3162-95	В	2" NPT	B & S Vanguard▲	Buna-N	1.3	0.87/3.3	82
3168-95	В	2" NPT	Honda GC160	Buna-N	1.5	0.47/1.7	80

2" Solids Handling Pumps

Construction: Cast Iron



Maximum Solids Handling Capacity: 3/8" Diameter

1111111111111 15.4]

3" Solids Handling Pumps

Model	Curve	Port	Driver	Seals	Run Time (Hours)	Tank Size (Gal/Ltr.)	Ship Wt. (Lbs.)
3270-D5	С	3" NPT	Hatz Diesel 1B20	Viton®	2.7	0.79/3.0	125
327A-V5	C	3" NPT	Honda GC160	Viton®	1.5	0.47/1.7	110
3391-D5	D	3" NPT	Yanmar Diesel L70 ^{++▲}	Viton®	2.4	0.87/3.2	200
3390-95	E	3" NPT	B & S Vanguard▲	Buna-N	1.3	0.95/3.6	140
3391-V5	E	3" NPT	Honda GX270 ⁺⁺ ▲	Viton®	2.5	1.40/5.2	170
Construction: Cast Iron			Maxim	Maximum Solids Handling Capacity: 3/4" Diameter			

Standard Features

- Viton[®] or Buna-N Mechanical Seals Options
- · Self-primes to 20 Ft.
- · Semi-open, Clog Resistant Cast Iron Impeller
- Stainless Steel Shaft Sleeve
- Maximum Temperature: Buna-N 180° F Viton[®] 200° F
- Maximum Working Pressure 75 PSI
- Wear Resistant Cast Iron Construction and Solids Handling Impeller
- · Built-in Check Valve
- Heavy Duty Steel Roll Frame Included
- Pipe Nipple/Discharge Elbow/Strainer - 316 Series Includes: (1) Pipe
- Nipples, (1) Discharge Elbow & (1) Strainer
- 327/339 Series Includes: (1) Pipe Nipple, (1) MNPT Discharge Elbow & (1) Strainer
- QSP Quick Ship Pumps for Many Models

W**

17.5 [44.4]

19.2 [48.7]

22.5 [57.1]

Н

17.6 [44.7]

18.6 [47.2]

23.6 [59.9]

L**

20.0 [50.8]

24.0 [60.9]

31.0 [78.7]

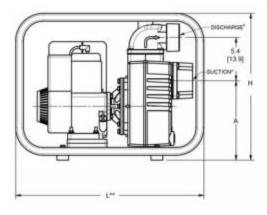
Construction: Cast Iron

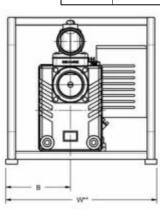
(*) HP Class represents market category and is not intended to define actual horsepower

(*) Standard NPT pipe thread

- (**) This dimension may vary due to engine manufacturer's specifications. NOTE: Dimensions are in inches (centimeters) and have a tolerance of $\pm 1/8$ ".
- ++ 12V DC Electric Start (Battery Not Included)

▲ Oil Alert Included





Model

316 Series

327 Series

339 Series

HP Class *

4/5 HP

5 HP

8 HP

SUC*

2" FNPT

3" FNPT

3" FNPT

DIS*

2" FNPT

3" MNPT

3" MNPT

Optional Wheel Kit For Roll Frame Pumps

Model	Features	Ship Wt. (Lbs.)
C402-90	Includes 10" semi-pneumatic tires on steel wheels with steel clamps and handles for universal mounting to frame.	25



To order, visit http://www.pumpstoreusa.com/store/trashpumps/ or call 515-223-4144



The Gorman-Rupp Company reserves the right to discontinue any model or change specifications at any time without incurring any obligation. ©2012 American Machine and Tool Company. All rights reserved

ENG-10